
## **ATTENUATORS**

Type N, 50 Watts, up to 18 GHz

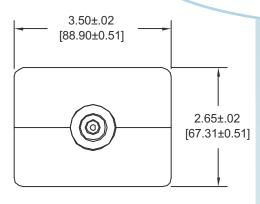
## **SPECIFICATIONS:**

Models: XXN50W-XX, XXN50W-XXF & XXN50W-XXM









## END VIEW TYPICAL

Units must be Mounted in such a way as to Allow for Free Air Flow Around fins to Insure Performance

Note: Units are Unidirectional, Therefore Input Connector MUST be Specified & will be Indicated on Unit

Model Number: XXN50W-XX

Male/Female Connectors

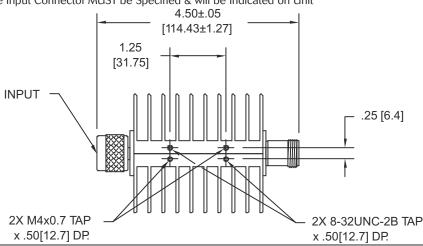
Length: 4.50 ±.05 [114.2 ±1.3]

Pictured

Model Number: XXN50W-XXF Female/Female Connectors

Length: 4.58 ±.05 [116.2 ±1.3]

Model Number: XXN50W-XXM Male/Male Connectors Length: 4.41 ±.05 [112.0 ±1.3]



## **HOW TO ORDER:**

Model Number: XXN50W-XXY

Freq. Range

6 = DC - 6 GHz
18 = DC - 18 GHz

M = Male/Female
(Male Input)
F = Fem/Fem
M = Male/Male

(Male Input)
F = Fem/Fem
M = Male/Male
FM = Female/Male
(Female Input)
- dB Value

Ordering Examples:

Model Number: 18N50W-20

DC - 18 GHz; 20 dB; Type N - Male/Fem (Male Input)

Model Number: **6N50W-02F**DC - 6 GHz; 2 dB; Type N - Fem/Fem

Model Number: 6N50W-02FM

DC - 6 GHz; 2 dB; Type N - Fem/Male (Female Input)

Note: Dimensions in Brackets are Expressed in Millimeters and are for Reference Only. Design specifications are subject to change without notice. Contact factory for technical specifications before purchasing or use.

XXN50W-XX: REV F (M)

